

FAVITE Inc.

Investor Conference

2019.12.19







Disclaimer

Favite's statements of its current expectations and estimates are forward-looking statements subject to significant known and unknown risks and uncertainties and actual results may differ materially from those contained or implied in the forward-looking statements. These forward-looking statements are not guarantees of future performance and therefore one should not place undue reliance on them. Except as required by law, we undertake no obligation to update any forwardlooking statements, whether as a result of new information, future events, or otherwise.







- 2 Service Locations & Factory Sites
 - **Market Overview**
- Operating Performance

Growth Opportunities



Company Profile

The only AOI professional listed company in Taiwan





Founded in 2000 Stocks listed in 2008(Code3535)

Employee: ~260




Revenue growth

2019 Q3 1,573 million
 2018 Year 1,538 million
 2017 Year 1,038 million



Earnings (Loss)per share

2019 Q3 2.34 2018 Year 1.07 2017 Year (1.63)



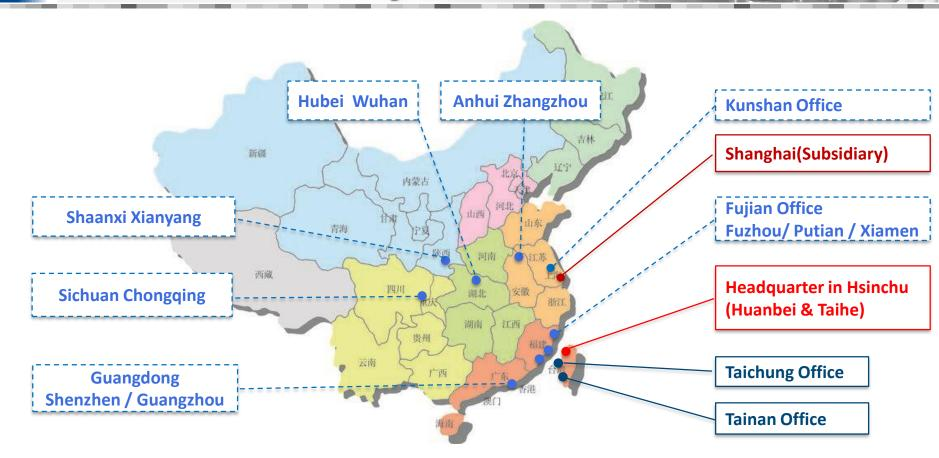




- **Service Locations & Factory Sites**
 - **Market Overview**
- **04** Operating Performance
 - **Growth Opportunities**



Service Location & Factory









- Service Locations & Factory Sites
- Market Overview
- **04** Operating Performance
 - **Growth Opportunities**

FAV/1

Main Product & Application





HIGH THROUGHPUT



INTELLIGENCE



Intelligent Manufacturing

OPTIMIZED MANUFAC.

ADVANCED



Product History — The only AOI listed company in Taiwan



Enter CF/Cell AOI Market

Enter TFT Array AOI Market

Enter LTPS AOI Market

Enter OLED AOI Market


Enter Wafer AOI Market

Enter Mini LED AOI Market

Launch FOPLP Market



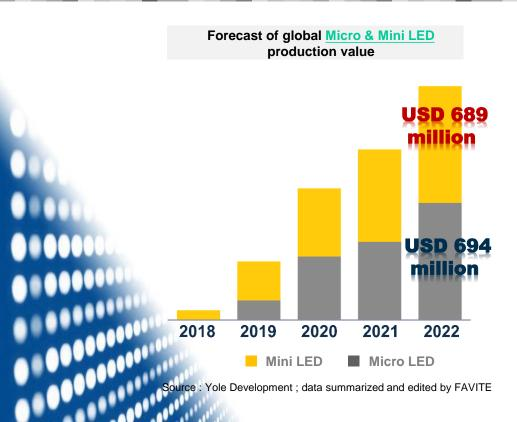
Forecast of global intelligent manufacturing production value

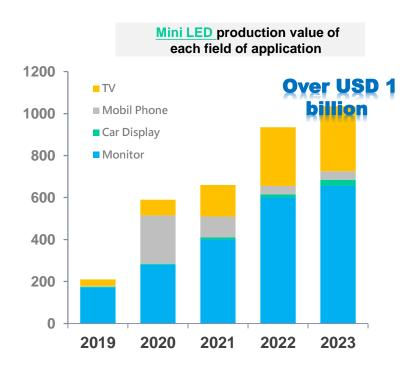


Source: TRI; data summarized and predicted by FAVITE



Forecast of global Mini LED production value

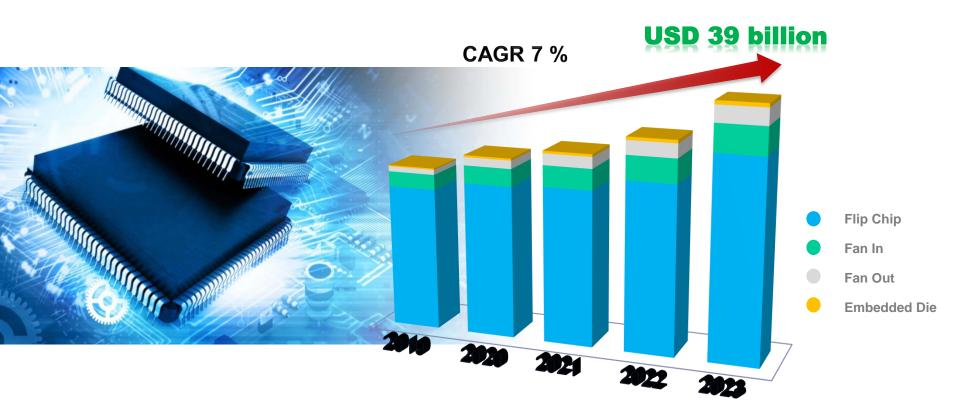




Source:中國產業信息網; data summarized and predicted by FAVITE




Forecast of global semiconductor advanced packaging production value





Forecast of global FOPLP production value









Service Locations & Factory Sites

Market Overview

Operating Performance

Growth Opportunities



Consolidated Statements of Comprehensive Income

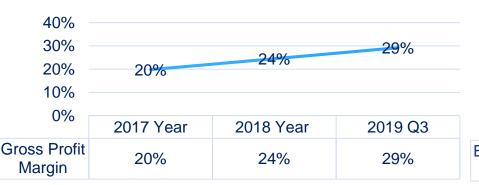
Accounting Subjects	2019Q3		2018Year		2017Year	
(In Thousands of New Taiwan Dollars, Except Earnings(Loss) Per Share)	Amount	%	Amount	%	Amount	%
Operating Revenue	1,572,563	100	1,537,750	100	1,038,039	100
Operating Costs	1,112,641	71	1,161,529	76	832,628	80
Gross Profit	459,922	29	376,221	24	205,411	20
Operating Expenses	284,855	18	320,625	21	282,217	27
Profit/(Loss) from Operations	175,067	11	55,596	3	(76,806)	(7)
Non-Operating Income and Expenses	10,387	1	28,721	2	(50,238)	(5)
Net Profit/(Loss) Before Income Tax	185,454	12	84,317	5	(127,044)	(12)
Income Tax Expenses	447	-	111	-	1,746	-
Net Profit/(Loss) for The Period	185,007	12	84,206	5	(128,790)	(12)
Earnings/(Loss) Per Share	2.34		1.07		(1.63)	



Strategic cooperation, Create a win-win situation



Gross Profit Margin Percentage

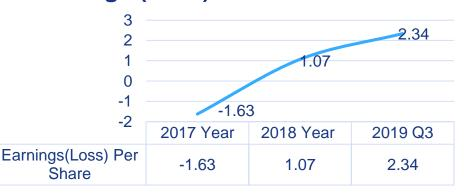



NET PROFIT/(LOSS) FOR THE PERIOD

In Thousands of New Taiwan Dollars

	-128,790	84,206	185,007	
	2017 Year	2018 Year	2019 Q3	
Net Profit/(Loss) for The Period	-128,790	84,206	185,007	

Earnings/(Loss) Per ShareNew Taiwan Dollars









Service Locations & Factory Sites

Market Overview

Operating Performance

Growth Opportunities



2020 China FPD New Plant Building - TFT LCD & OLED

Product: OLED

Location: Shaanxi Xianyang

Maker: INCOFLEX Generation: G6

Capacity: 30K/Month

Product: TFT LCD

Location: Hunan Changsha

Maker : HKC

Generation: G8.6

Capacity: 150K/Month

Product: OLED
Location: Wuhan
Maker: CSOT
Generation: G6
Capacity: 45K/Month

Product : TFT LCD

Location: Jiangxi Gian

Maker : HOLITECH Generation : G6

Capacity: 60K/Month

Product: OLED

Location: Fujian Xiamen

Maker: TIAMAN Generation: G6

Capacity: 48K/Month

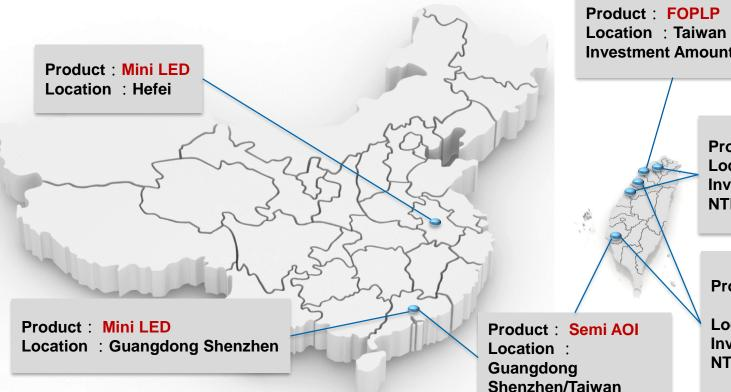
Product : TFT LCD

Location: Guangdong Shenzhen

Maker: CSOT Generation: G11 Capacity: 90K/Month



2020 Market Overview in China & Taiwan - Mini LED & FOPLP



Investment Amount: NTD 50 billion

Product: Mini LED Location: Taiwan Investment Amount: NTD 40.7 billion

Product: TFT FOPLP

/Mini LED

Location: Taiwan Investment Amount: NTD 70.1 billion



Thank you

